INDUSTRIES & MARKETS

Cinema and film industry in Australia



Table of Contents

01 Global overview
Leading box office markets worldwide 2021, by revenue
Filmed entertainment revenue in selected countries worldwide 2021
Forecast filmed entertainment revenue in selected countries worldwide 2026
Revenue of the film & video production and distribution sector in the U.S. 2005-2022
Forecast filmed entertainment revenue growth in selected markets worldwide 2021-2026
Estimated revenue of movie theaters in the U.S. 2010-2021, by source
Employment in the motion picture & sound recording industries in the U.S. 2001-2024
02 Cinema and film in the Asia Pacific region
Number of screens in cinema complexes 2023, by prefecture
Number of screens in small-sized cinemas 2023, by prefecture
Number of cinema admissions in Japan 2014-2023
Average ticket price in Japanese cinemas 2014-2023
The largest cinema chains in China 2024, based on movie theater number
Number of daily visitors to the major movie theater chains in China 2024
Box office revenue of the most successful movies in China 2023
03 Box office, movies, production and distribution
Highest grossing box office films in Australia in 2023
Highest grossing films of all time in Australia 2024

<u>17</u>

	Number of films released by movie distributors Australia 2023	,
<u>3</u> 4	Number of movies released in Australia 2014-2023, by origin of production	
	Box office revenue of major film distributors Australia 2023	
	Market share of major film distributors in Australia 2023	
6 7	04 Cinemas and audiences	
8	Cinema screen numbers in Australia 2023	
9	Cinema screens distribution by exhibitor in Australia 2023	
	Cinema attendance in Australia 2013-2023	
<u>1</u> 2	Number of movie tickets sold in Australia 2014-2023	
	Average ticket prices in movie theaters in Australia 2007-2023	
	Age distribution of cinema goers in Australia 2007-2023	
3	Gender distribution of cinema goers by age group in Australia 2023	

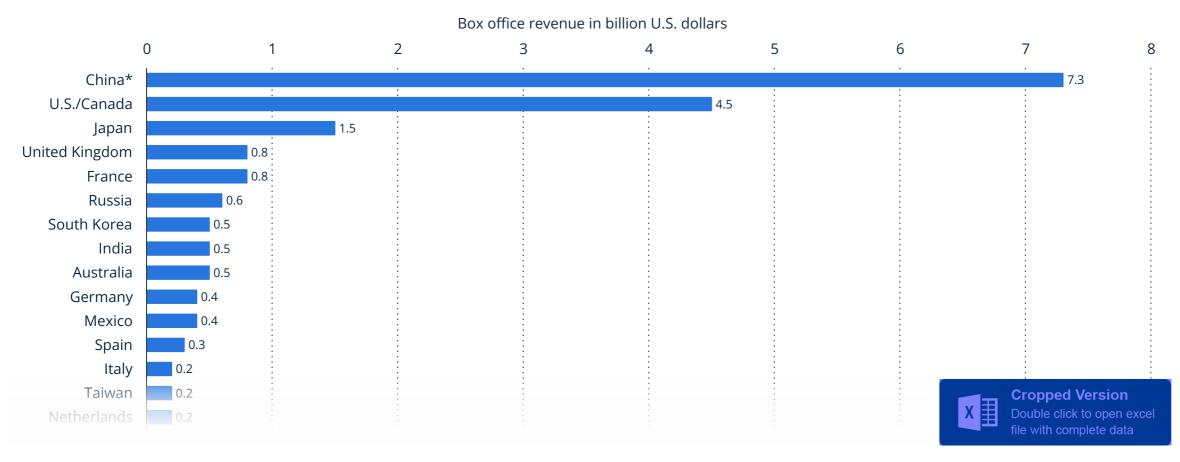


CHAPTER 01

Global overview

Leading box office markets worldwide in 2021, by revenue (in billion U.S. dollars)

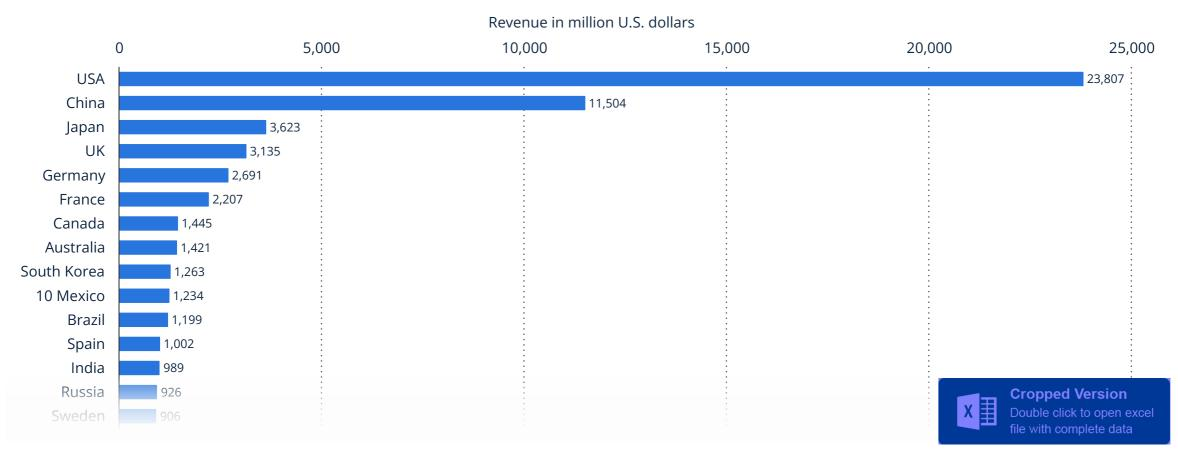
Leading box office markets worldwide 2021, by revenue





Filmed entertainment revenue in selected countries worldwide in 2021 (in million U.S. dollars)

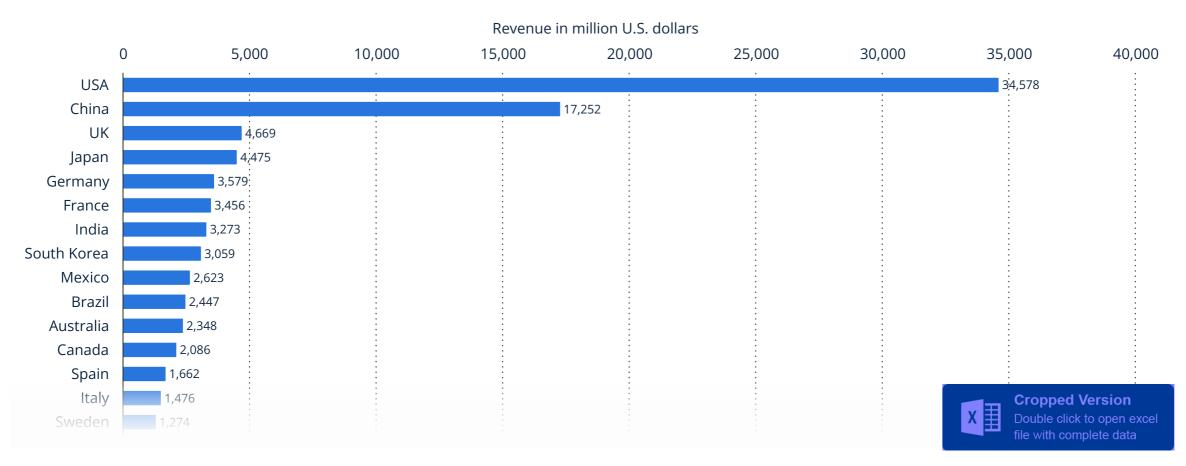
Filmed entertainment revenue in selected countries worldwide 2021





Estimated filmed entertainment revenue in selected countries worldwide in 2026 (in million U.S. dollars)

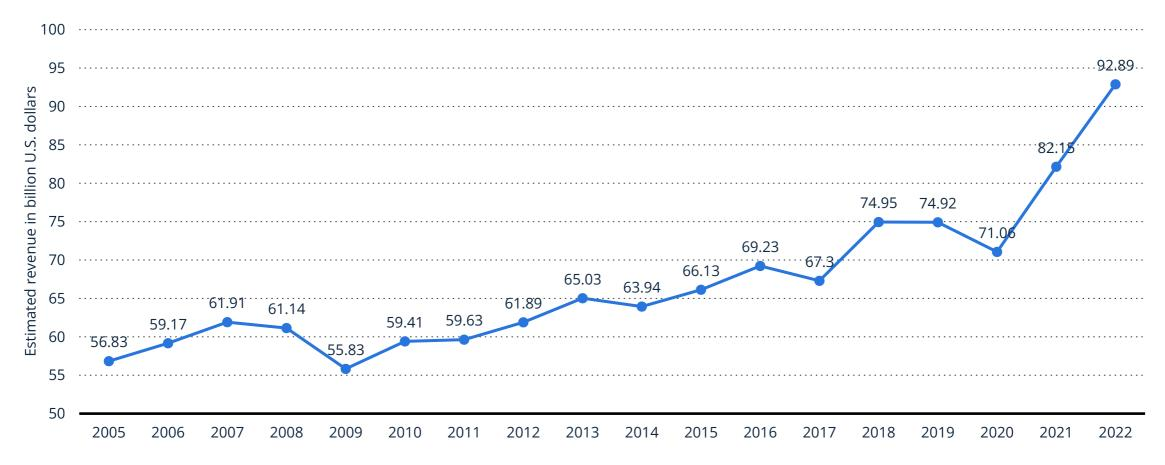
Forecast filmed entertainment revenue in selected countries worldwide 2026.





Estimated revenue of the motion picture and video production and distribution industry in the United States from 2005 to 2022 (in billion U.S. dollars)

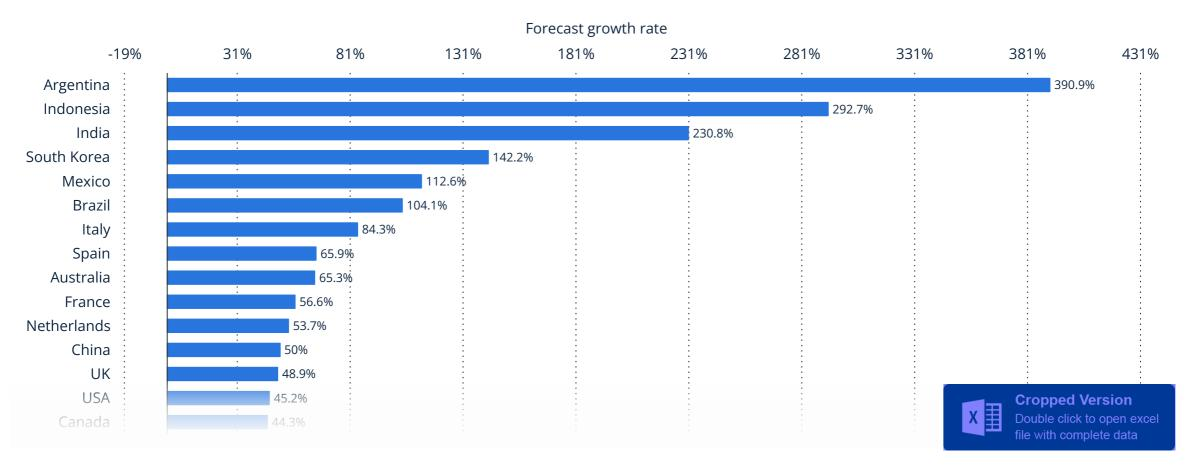
Revenue of the film & video production and distribution sector in the U.S. 2005-2022





Estimated filmed entertainment revenue growth in selected countries worldwide between 2021 and 2026

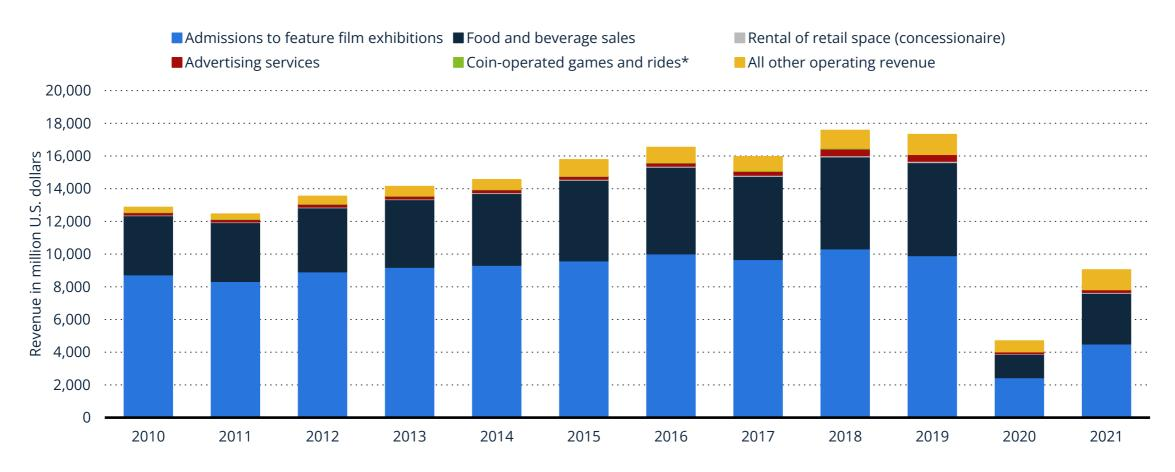
Forecast filmed entertainment revenue growth in selected markets worldwide 2021-2026





Estimated revenue of movie theaters in the United States from 2010 to 2021, by source (in million U.S. dollars)

Estimated revenue of movie theaters in the U.S. 2010-2021, by source





Total employment in the motion picture and sound recording industries in the United States from 2001 to 2024 (in 1,000s)

Employment in the motion picture & sound recording industries in the U.S. 2001-2024



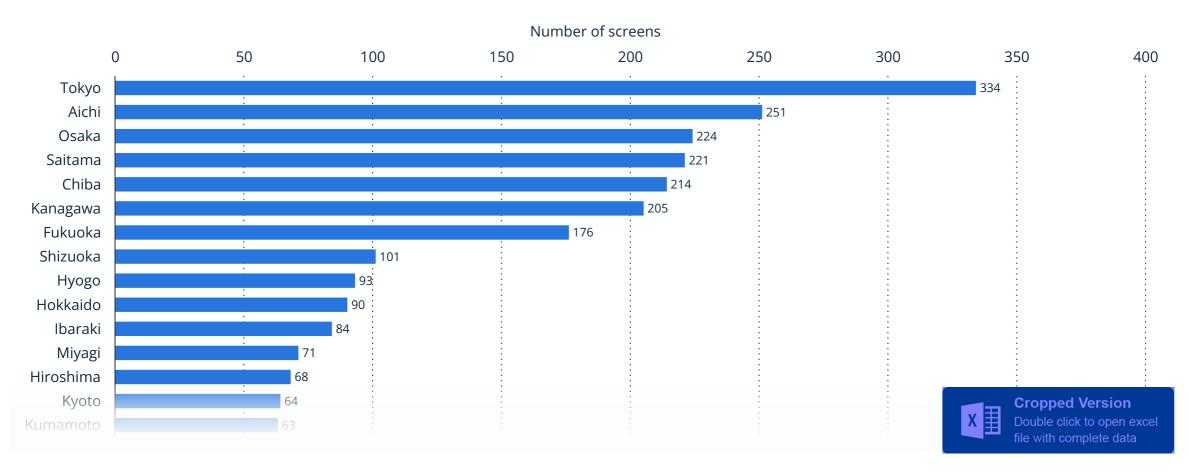


CHAPTER 02

Cinema and film in the Asia Pacific region

Number of screens in movie theater complexes in Japan in 2023, by prefecture

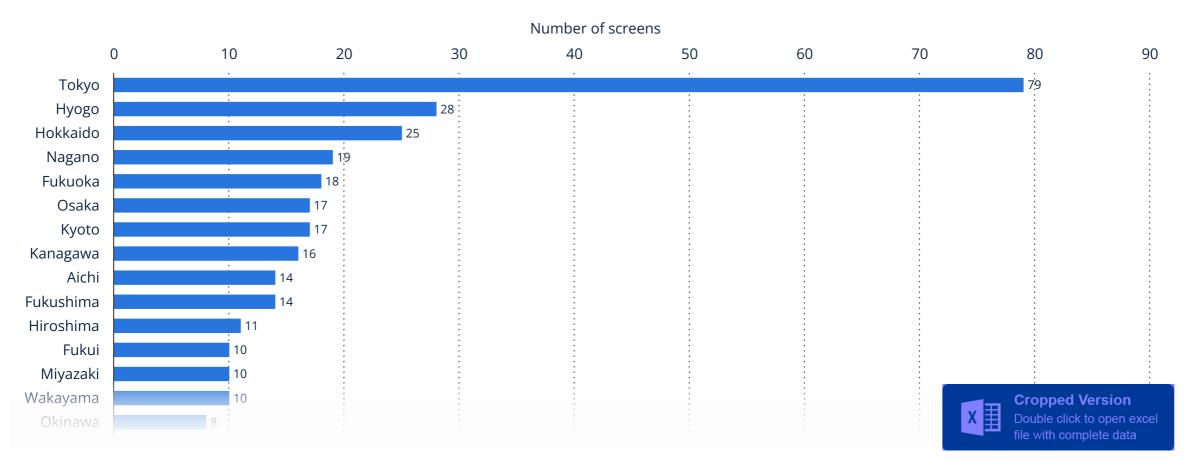
Number of screens in cinema complexes 2023, by prefecture





Number of screens in small-sized movie theaters in Japan in 2023, by prefecture

Number of screens in small-sized cinemas 2023, by prefecture

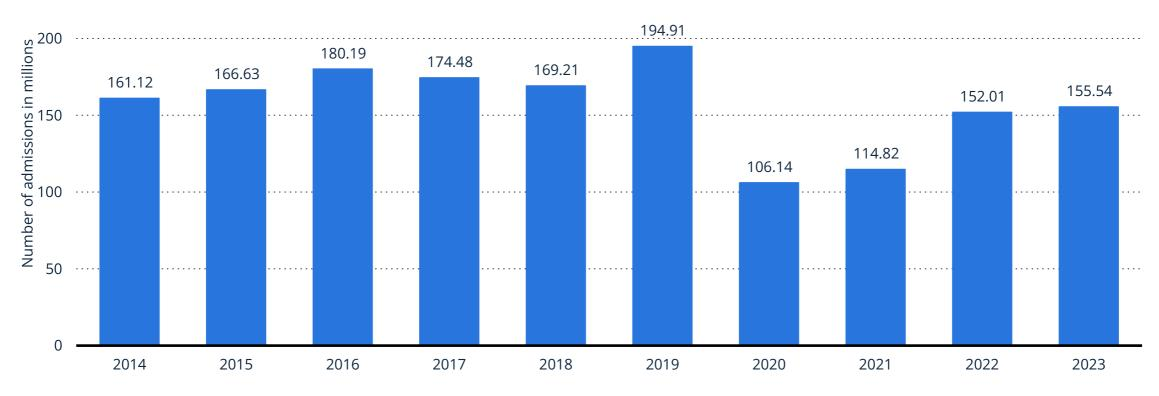




Number of movie theater admissions in Japan from 2014 to 2023 (in millions)

Number of cinema admissions in Japan 2014-2023

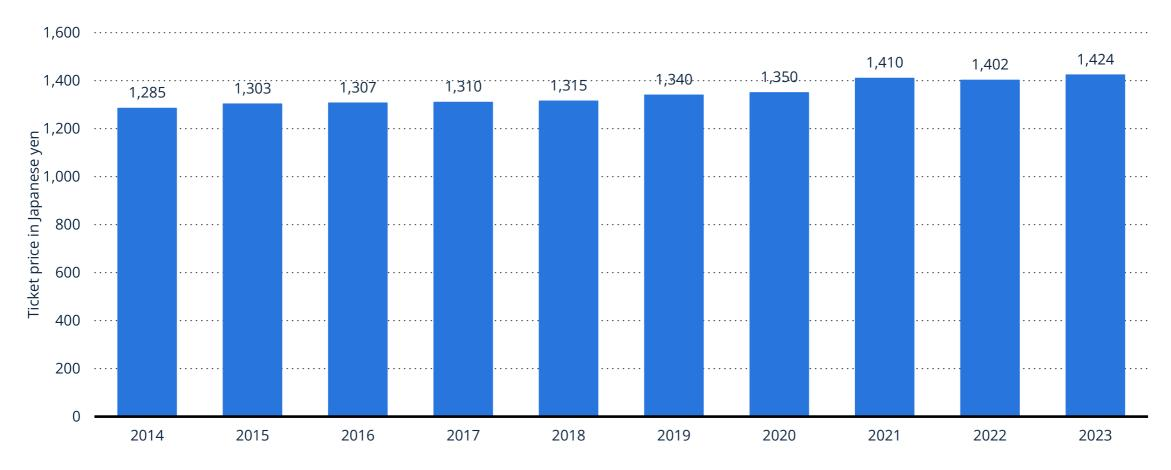
250 -----





Average movie theater admission fee in Japan from 2014 to 2023 (in Japanese yen)

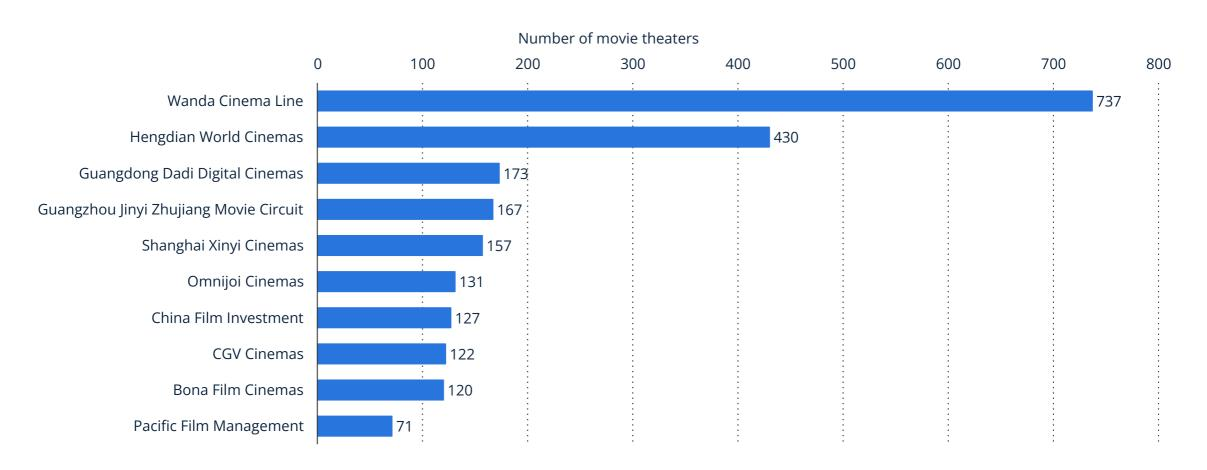
Average ticket price in Japanese cinemas 2014-2023





Number of movie theaters in the largest cinema chains in China as of January 1, 2024

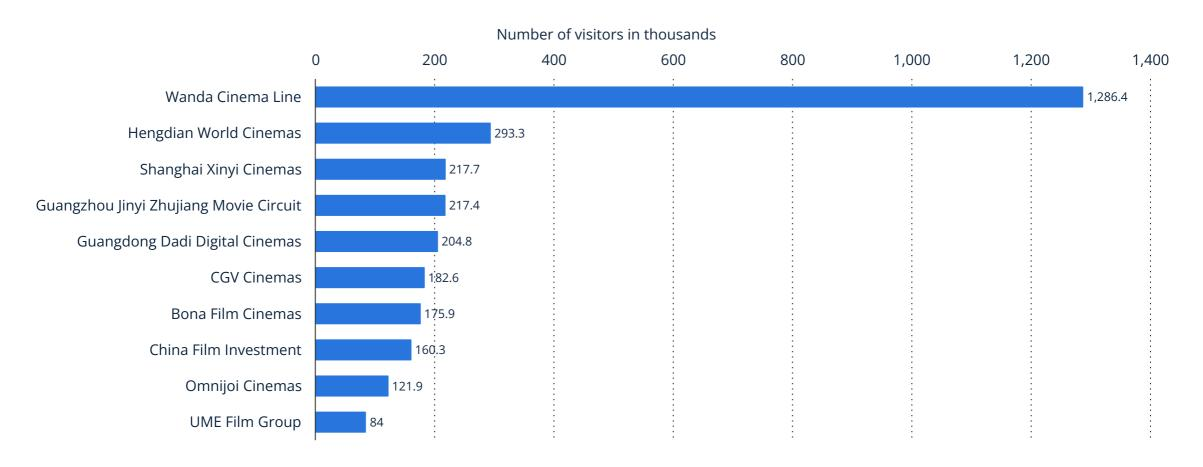
The largest cinema chains in China 2024, based on movie theater number





Daily number of visitors to the selected movie theater chains in China on January 1, 2024 (in 1000 visitors)

Number of daily visitors to the major movie theater chains in China 2024





以上内容仅为本文档的试下载部分,为可阅读页数的一半内容。如要下载或阅读全文,请访问: https://d.book118.com/17605422312
2010151