温馨提示:以下内容均为外文报告原文,请外语不好的可学谨慎打开。

消费电子,智能硬件,工业,农业,自动化,机器人,服务,教育……

COUNTRIES & REGIONS

Inflation in Brazil

Table of Contents

01 Overview

Inflation rate in Latin America and the Caribbean 2029

Inflation rate in the BRICS countries 2000-2029

Latin America: Perceived food price increase in selected countries in 2022

Inflation rate in Brazil 2029

Ministry of Finance and Focus GDP and CPI projections 2024-2025

02 Inflation rates

Average inflation rate in Brazil 2007-2029

Brazil: monthly inflation rate 2016-2024

Monthly inflation rate and central bank interest rate in Brazil 2018-2024

Annual inflation rate of end of period consumer prices of Brazil 2007-2029

Annual average consumer price index in Brazil 2007-2029

Brazil: monthly change in extended CPI in 2024, by city

03 Inflation by sector

Annual inflation rate in Brazil June 2024, by sector

Extended CPI inflation rate for food and beverages in Brazil 2020-2024

Extended CPI inflation rate for health and personal care in Brazil 2020-2024

Extended CPI inflation rate for education in Brazil 2020-2024

Extended CPI inflation rate for transportation in Brazil 2020-2024


03 04 05 06 07	Extended CPI inflation rate for housing in Brazil 2020-2024	21
	Extended CPI inflation rate for household equipment in Brazil 2020-2024	22
	Extended CPI inflation rate for personal expenses in Brazil 2020-2024	23
	Inflation rate for clothing in Brazil 2020-2024	24
	Extended CPI inflation rate for communications in Brazil 2020-2024	25
	04 Producer Price Index	
09 10 11 12 13 14 16 17 18 19	Brazil: monthly change Producer Price Index in manufacturing 2020-2024	<u>27</u>
	Brazil: monthly change Producer Price Index in extractive industries 2020-2024	28
	Brazil: monthly change Producer Price Index in manufacturing industries 2020-2024	29
	Brazil: monthly Producer Price Index change of coffee roasting and grinding 2021-2023	30
	05 Public opinion	
	Perception of economic situation in Brazil compared to last year 2024	32
	Public opinion on what government's priorities should be in Brazil 2024	<u>33</u>
	Public perception of inflation and the price of goods in Brazil 2022-2024	34
	Public perception of inflation and the price of goods in Brazil, by region 2024	<u>35</u>
	Public perception of purchasing power in the next six month in Brazil 2023-2024	36
	Public perception of purchasing power in the next six month in Brazil, by region 2024	37
	Consumers expecting food prices to rise in Brazil 2021-2024	<u>38</u>
20		

CHAPTER 01

Overview

Latin America and the Caribbean: Inflation rate from 2019 to 2029 (compared to the previous year)


Inflation rate in Latin America and the Caribbean 2029



Description: This statistic shows the average inflation rate in Latin America and the Caribbean from 2019 to 2023, with projections up until 2029. In 2023, the average inflation rate in Latin America and the Caribbean amounted to about 14.41 percent compared to the previous year. Read more

Inflation rate in the BRICS countries from 2000 to 2029 (compared to the previous year)

Inflation rate in the BRICS countries 2000-2029




⁴ Description: Since 2000, China has generally had the most stable inflation rate of the BRICS bloc, with annual change fluctuating between negative one and six percent. In contrast, Russia's inflation rates reached the highest levels in the past two decades, particularly in the early 2000s, during the financial crisis of 2008, and after 2014 when its economy was affected by the drop in international oil prices and the sanctions imposed for the annexation of Crimea.

Note(s): 2000 to 2023; * Estimate. Figures have been rounded. Source(s): IMF


Share of adults who perceived a food price increase in selected Latin American countries as of July 2022

Latin America: Perceived food price increase in selected countries in 2022



Brazil: Inflation rate from 1987 to 2029 (compared to the previous year)

Inflation rate in Brazil 2029



GDP and extended CPI projections for 2024 and 2025 from the Ministry of Finance and the Focus

Ministry of Finance and Focus GDP and CPI projections 2024-2025



CHAPTER 02

Inflation rates

Average inflation rate in Brazil from 2007 to 2029

Average inflation rate in Brazil 2007-2029



Inflation rate in Brazil from January 2016 to July 2024 (compared to the same month of the previous year)

Brazil: monthly inflation rate 2016-2024




Monthly inflation rate and central bank interest rate in Brazil from January 2018 to July 2024

Monthly inflation rate and central bank interest rate in Brazil 2018-2024



Annual inflation rate of end of period consumer prices of Brazil from 2007 to 2029

Annual inflation rate of end of period consumer prices of Brazil 2007-2029



Annual average consumer price index in Brazil from 2007 to 2029 (in trillion points)

Annual average consumer price index in Brazil 2007-2029



Monthly change in the Extended National Consumer Price Index (ENCPI) in Brazil in January 2024, by city

Brazil: monthly change in extended CPI in 2024, by city



CHAPTER 03

Inflation by sector

Inflation rate of Brazil in June 2024 by sector (CPI compared to the same month of the previous year)

Annual inflation rate in Brazil June 2024, by sector



Extended consumer price index (CPI) for food and beverages in Brazil from January 2020 to August 2024 (compared to the previous month)

Extended CPI inflation rate for food and beverages in Brazil 2020-2024



Source(s): Brazilian Institute of Geography and Statistics

Extended consumer price index (CPI) for health and personal care in Brazil from January 2020 to August 2024 (compared to the previous month)

Extended CPI inflation rate for health and personal care in Brazil 2020-2024



以上内容仅为本文档的试下载部分,为可阅读页数的一半内容。如要下载或阅读全文,请访问: https://d.book118.com/73701014505
6010001