温馨提示:以下内容均为外文报告原文,请外语不好的可学谨慎打开。

消费电子,智能硬件,工业,农业,自动化,机器人,服务,教育……

POLITICS & SOCIETY

State of health in Denmark

Table of Contents

01 Overview

Perceived health status in Denmark 2009-2023

Sickness absence rate for employees in Denmark 2013-2022

Health and social care employees in Denmark 2002-2021

Hospital beds in Denmark 2010-2021

Infant mortality rate in Denmark 1980-2020

Healthcare expenditure as a share of GDP in Denmark 2000-2022

Number of individuals with health insurance in Denmark 2009-2020

Gross claims by health insurance market in Denmark 2008-2020

02 Longstanding illness

Number of patients active on organ transplant waiting list in Denmark 2020-2022

Number of surgeries for obesity in Denmark 2009-2023

Number of people with type 2 diabetes in Denmark 2010-2023

Number of individuals with type 1 diabetes in Denmark 2010-2023

03 Cancer

Number of new cancer cases in Denmark 2010-2022

Number of new cancer cases in Denmark 2010-2022, by gender

Number of new cancer cases in Denmark 2022, by type of cancer

Number of new cancer cases in Denmark 2022 by type of cancer and gender

	Number of new prostate cancer cases Denmark 2008-2022	2
04	Number of new breast cancer cases among women in Denmark 2008-2022	2
05 06 07 08 09 10	O4 Respiratory disease New tuberculosis cases and relapses in Denmark 2012-2022 Number of tuberculosis cases in Denmark 2022, by site of disease Number of tuberculosis and relapses cases in Denmark 2022, by age group Number of individuals with COPD in Denmark 2010-2023 Number of individuals with asthma in Denmark 2010-2023	2 2 2 2 2
13 14 15 16	New cases of HIV diagnosed in Denmark 2013-2022 New cases of AIDS diagnosed in Denmark 2013-2022 Number of hepatitis A cases in Denmark 2010-2023 Number of hepatitis B cases in Denmark 2008-2024 Number of hepatitis C cases in Denmark 2008-2024	3 3 3
18 19 20 21	O6 Deaths Number of deaths in Denmark 2021, by cause of death Alcohol-related deaths in Denmark 2009-2023 Drug-related poisoning deaths in Denmark 2008-2022	3

Table of Contents


Number of suicides and suicide attempts in Denmark 2011-2022	
Number of patient deaths while on organ transplant waiting list in Denmark 2020-2021	

CHAPTER 01

Overview

Perceived health status in Denmark from 2009 to 2023

Perceived health status in Denmark 2009-2023



Description: The share of Danes who perceived their health status as good or very good decreased slightly each year since 2013, and was at 64.4 percent in 2023. The share of individuals who perceived their health status as bad or very bad in 2023 was 9.6 percent, the highest share in the provided time interval. Read more.

Note(s): Denmark; 2009 to 2023; 15 years and older

Sickness absence rate for employees in Denmark from 2013 to 2022

Sickness absence rate for employees in Denmark 2013-2022



Number of employees in the health and social care industry in Denmark from 2002 to 2021 (in 1,000s)

Health and social care employees in Denmark 2002-2021



Description: In 2021, the number of individuals employed in the health and social care sector in Denmark increased by 24 thousand employees (+4.52 percent) since 2020. With 555 thousand employees, the number of individuals employed in the health sector thereby reached its highest value in the observed period. Read more

Number of hospital beds in Denmark from 2010 to 2021

Hospital beds in Denmark 2010-2021




Annual infant mortality rate in Denmark from 1980 to 2020 (per 1,000 live births)

Infant mortality rate in Denmark 1980-2020




Total expenditure on health as a percentage of gross domestic product (GDP) in Denmark from 2000 to 2022

Healthcare expenditure as a share of GDP in Denmark 2000-2022




Number of individuals with health insurance in Denmark from 2009 to 2020

Number of individuals with health insurance in Denmark 2009-2020



Gross claims by health insurance market in Denmark from 2008 to 2020* (in million DKK)

Gross claims by health insurance market in Denmark 2008-2020



Description: The value of gross claims by the health insurance market in Denmark fluctuated over the years, but overall, increased from 2008 to 2020. The value amounted at approximately 1.1 billion Danish kroner in 2008, whereas the corresponding figure for 2020 was nearly over two billion Danish kroner.

Read more.

CHAPTER 02

Longstanding illness


Total number of patients active on the organ transplant waiting list in Denmark from 2020 to 2022, by organ

Number of patients active on organ transplant waiting list in Denmark 2020-2022



Annual number of surgeries for obesity in Denmark from 2009 to 2023

Number of surgeries for obesity in Denmark 2009-2023



Number of individuals with type 2 diabetes in Denmark from 2010 to 2023

Number of people with type 2 diabetes in Denmark 2010-2023



Number of individuals with type 1 diabetes in Denmark from 2010 to 2023

Number of individuals with type 1 diabetes in Denmark 2010-2023




Source(s): eSundhed

CHAPTER 03

Cancer

Number of new cancer cases in Denmark from 2010 to 2022

Number of new cancer cases in Denmark 2010-2022




Number of new cancer cases in Denmark from 2010 to 2022, by gender

Number of new cancer cases in Denmark 2010-2022, by gender



Number of new cancer cases in Denmark in 2022, by type of cancer

Number of new cancer cases in Denmark 2022, by type of cancer



以上内容仅为本文档的试下载部分,为可阅读页数的一半内容。如要下载或阅读全文,请访问: https://d.book118.com/97601201110
5011001